Nevada Department of Education

AB-72: Education Advisory Committee on the Safety and Well-Being of Public School Staff

AB-72 Overview

May 31, 2024

Dr. Kevin M. Higley, Ph.D., Director Office for a Safe and Respectful Learning Environment



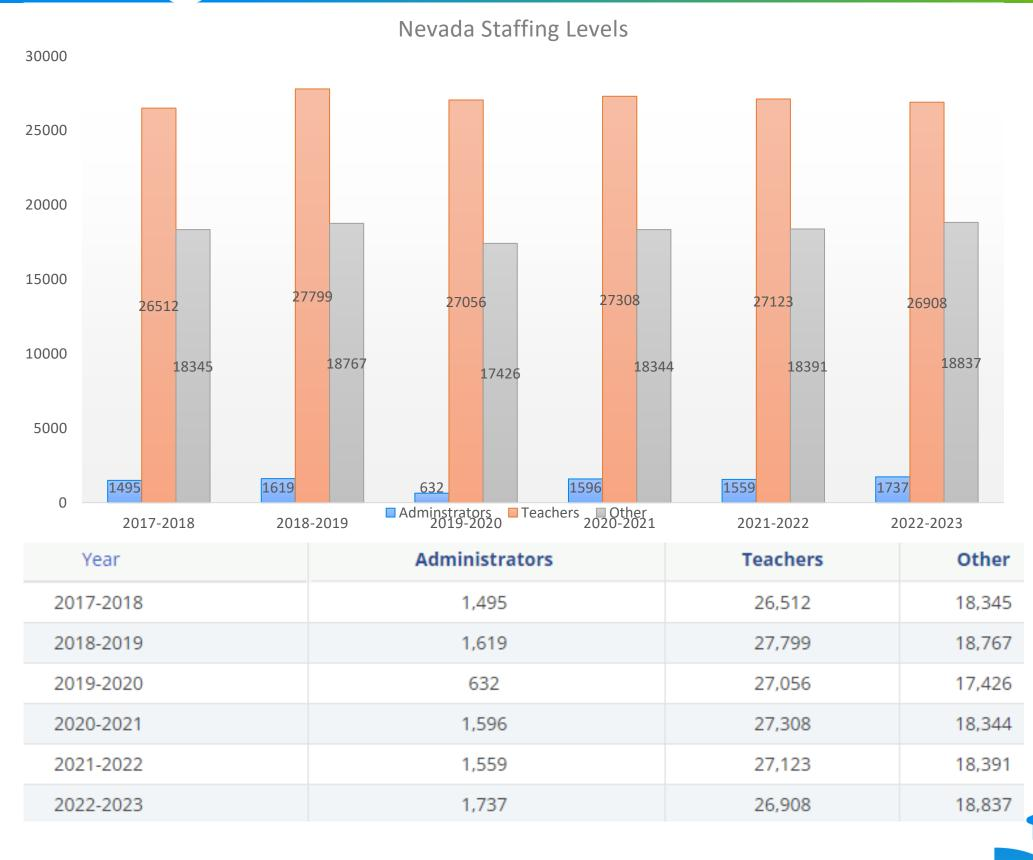
AB72

- In 2023, Assembly Bill 72, an act relating to education, created the Advisory Committee on the Safety and Well-Being of Public School Staff.
- This bill outlined the membership and the purpose of the committee.





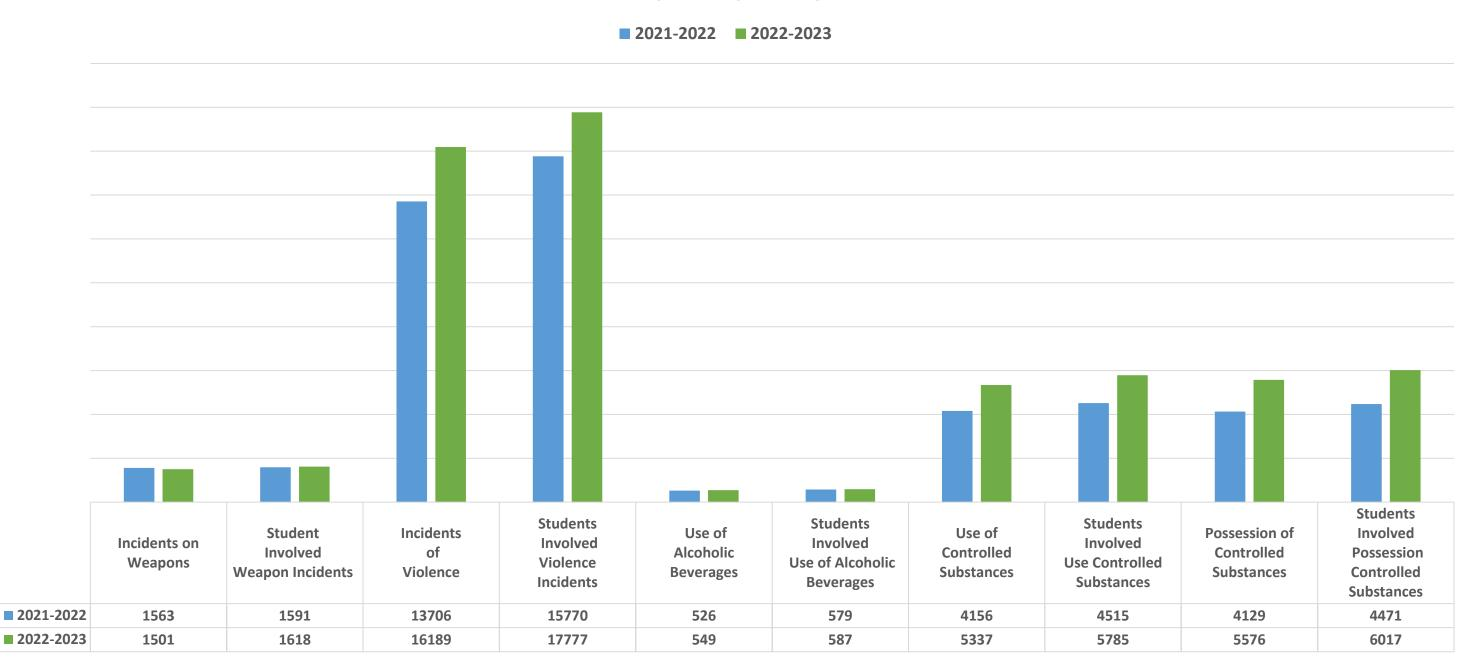
Nevada Staffing Levels



NEVADA
Department of
Education

Safety Issues in Schools

Number of Incidents and Number of Students Involved in SY 2021-22 & 2022-23 (Without any disciplinary outcome)

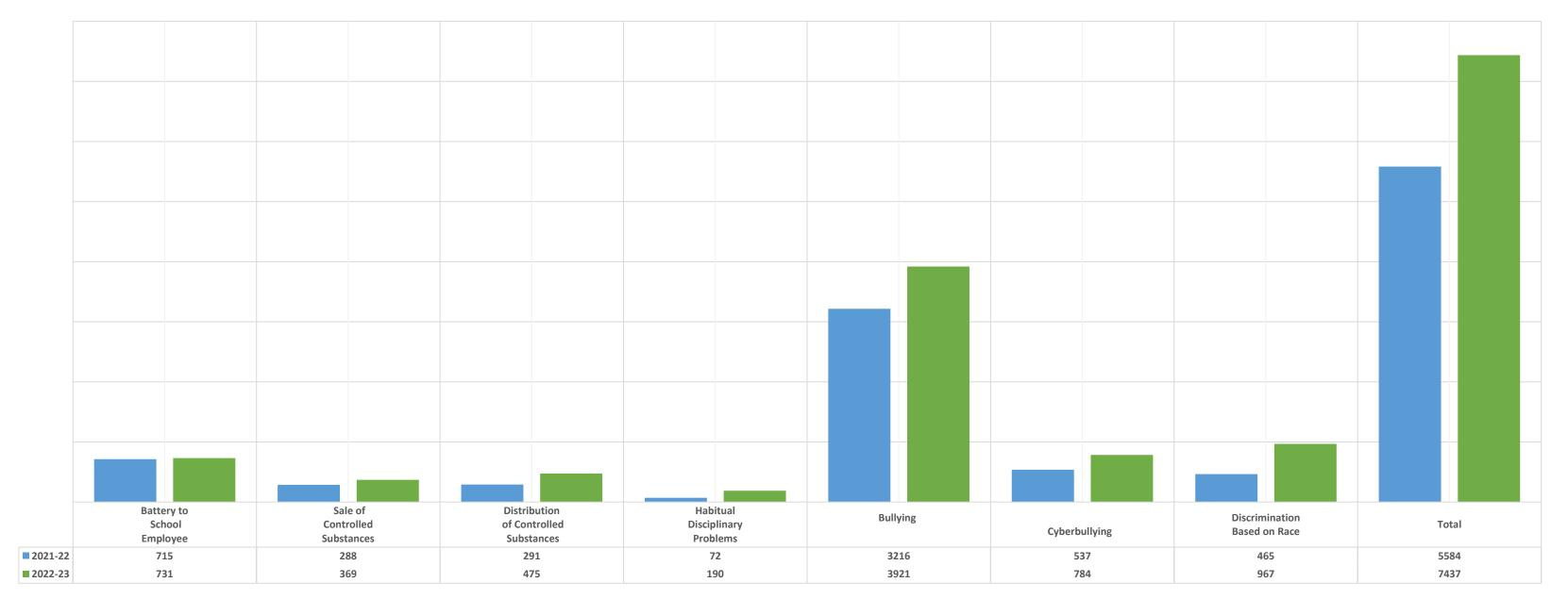




Student Suspension

Number of Students Suspended in SY 2021-22 & 2022-23 by Incident Types



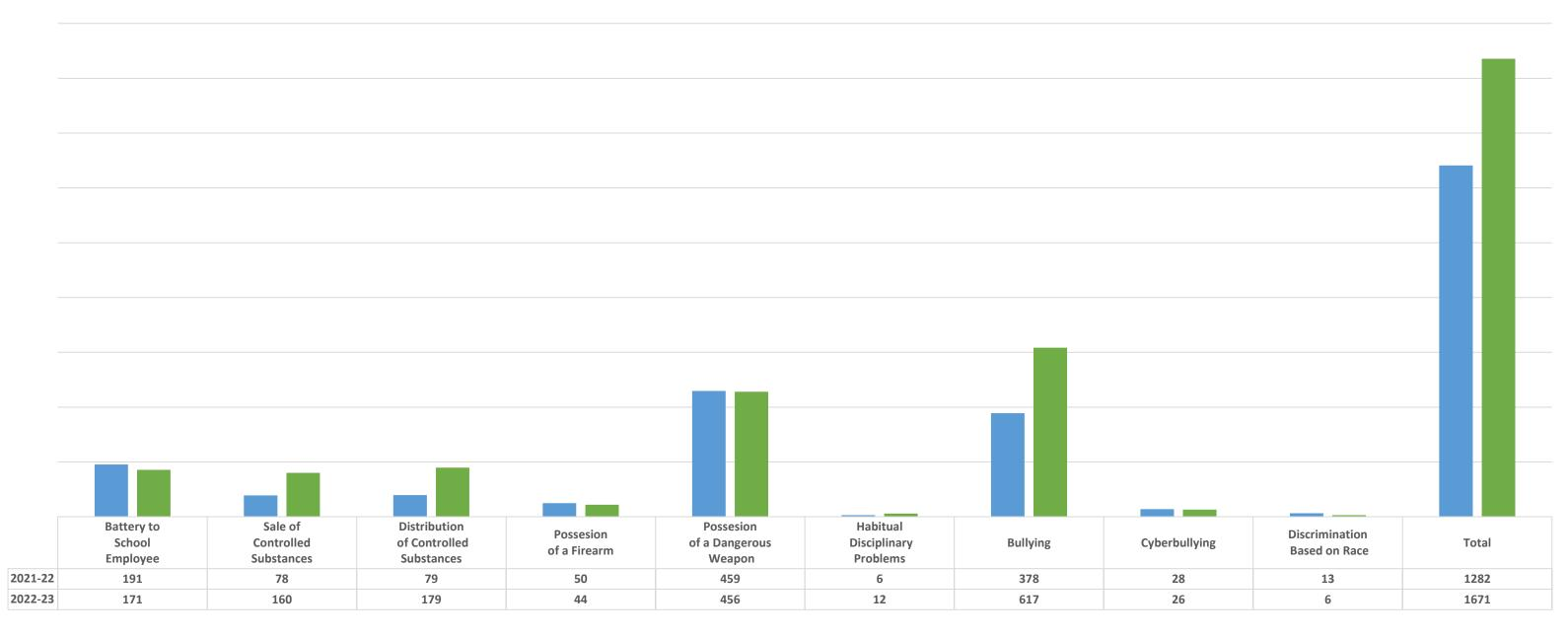




Student Expulsion

Number of Students Expelled in SY 2021-22 & 2022-23 by Incident Types

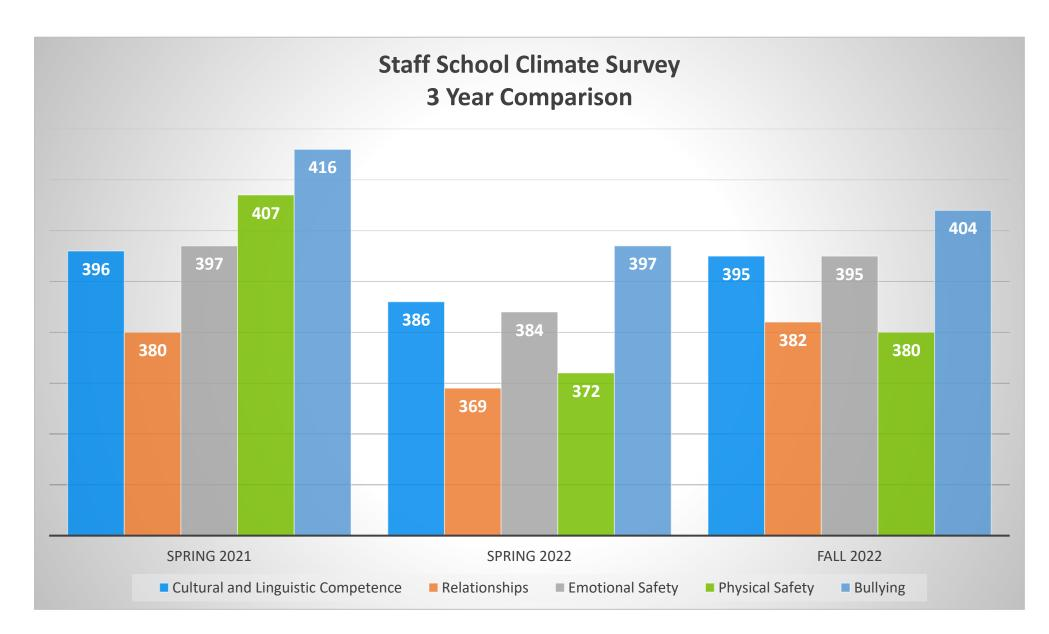






School Climate Data – Staff Survey

Survey Administration	Number of participating districts	Number of participating schools	Number of surveys started	
Fall 2023	16 districts, 26 charter districts	289	4,051	
Fall 2022	14 districts, 34 charters	293	3,776	
Spring 2022	10 districts, 25 charters	227	2,903	
Spring 2021	6 districts, 23 charters	96	1,252	





School Climate Data - Staff Survey

	Strongly			Strongly
Physical Safety	Agree	Agree	Dissagree	Disagree
I feel safe in this school.	47.77%	45.39%	5.48%	1.36%
The following types of problems occur at this school often: Physical				
conflicts among students	6.21%	21.99%	51.67%	20.13%
The following types of problems occur at this school often: robbery or				
theft	1.80%	12.44%	53.08%	32.68%
The following types of problems occur at this school often: vandalism	5.80%	22.08%	47.29%	24.83%
The following types of problems occur at this school often: student				
posession of weapons.	0.66%	4.61%	41.07%	53.66%
The following types of problems occur at this school often: sexual				
assault or dating violence	0.55%	4.06%	39.49%	55.90%
The following types of problems occur at this school often: phsyical				
abuse of teachers	1.10%	7.62%	41.57%	49.71%
The following types of problems occur at this school often: student				
verbal abuse of teachers	9.75%	24.42%	41.86%	23.96%

Emotional Safety	Strongly Agree	Agree	Dissagree	Strongly Disagree
			6	8
I feel like I belong	48.09%	40.84%	8.50%	2.58%
I feel satisifed with the recognition I get for doing a good job.	35.78%	43.42%	15.30%	5.51%
I feel comfortable discussing feelings, worries, and frustrations with				
my supervisor.	42.95%	38.06%	12.98%	6.00%
This school inpsires me to do the very best at my job	44.85%	41.97%	10.31%	2.88%
People at this school care about me as a person	41.76%	47.34%	8.45%	2.44%
I can manage almost any student behavior problem.	34.75%	52%	10.65%	2.34%



Federal Recommendations

